## Compressed air maintenance unit, series AS3-Inch Lubricator, oil-drop AS3-LBS, with semi-automatic oil filling, 3/8 NPT - 1/2 NPT,

ATEX approved





Technical Data			
Type Supply pressure Temperature range Medium Weight Installation position		Inspection glass with slotted screw for oil metering Can be filled with oil during operation See table -10° to +50°C (14°F 122°F) * Compressed air See table vertical	
Materials	Body Thread insert Reservoir Bowl guard Seal	Polyamide, seals Buna-N(NBR) Die-cast zinc Polycarbonate or die cast zinc, with bayonet catch Polyamide (polycarbonate bowls only) ABS	Resorth
Reservoir capacity		80 cm <sup>3</sup> (2.7 US FI oz)	
ATEX	In zone 1 (gas-ex, In zone 21 (dust-e In zone 2 (gas-ex, In zone 22 (dust-e	ex, category 2D) , category 3G)	

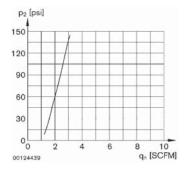
\* with dried air
Oil type: HL 68 (DIN 51 524 - ISO VG 68)
Standard values for oil metering: 1-2 drops / min at a nominal flow rate of Qn = 35.30 CFM
Plastic containers may only be cleaned with water, soap suds, and other similar, neutral agents. The unit is equipped with a semi-automatic oil filling mechanism (standard). A threaded connector located in the lower section of the container can be used to connect a hose to the oil tank. Pressing the top button opens a Venturi nozzle that provides a vacuum in the upper section of the container. This draws the oil into the container.

Part no.							
Symbol			Supply pressure [psi]	pressure		Part no. (Poly./Metal)	
	3/8 NPT	282	7 232	Polycarbonate w/guard or metal bowl	0.756	R432002000 / R432002147	
				**Ready for level sensor (non ATEX)		R432002001 / R432002148	
$\rightarrow$	1/2 NPT	282	7 232	Polycarbonate w/guard or metal bowl	0.756	R432002002 / R432002152	
				**Ready for level sensor (non ATEX)		R432002149 / R432002153	

Nominal flow at inlet pressure 91 psi and 15 psi drop ( $P_1 = 6.3$  bar,  $\triangle P = 1$  bar)

Accessories (to be o	rdered separately) Accessory	Part no.
	Lubricator reservoir AS3-CBS, metal (w/sight glass)	R412007358
	Lubricator reservoir AS3-CBS (polymer) Lubricator metering set, polycarbonate	R412007352 R961400032
	Mounting plate AS3-MBRW01 Mounting strap AS3-MBRW03 Block assembly kit AS3-MBRW04 Mounting flange kit (3/8 inch) AS3-MBR-N038W05 Mounting flange kit (1/2 inch) AS3-MBR-N012W05 ** For low oil level sensor options, see Accessories Section	R432031072 R412007370 R412007371 R432002017 R432002018

## Lubrication activation margin

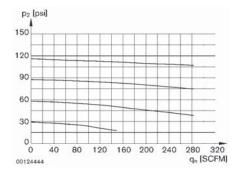


 $p_2$  = Secondary pressure;  $q_{n \text{ min.}}$  = Min. nominal flow

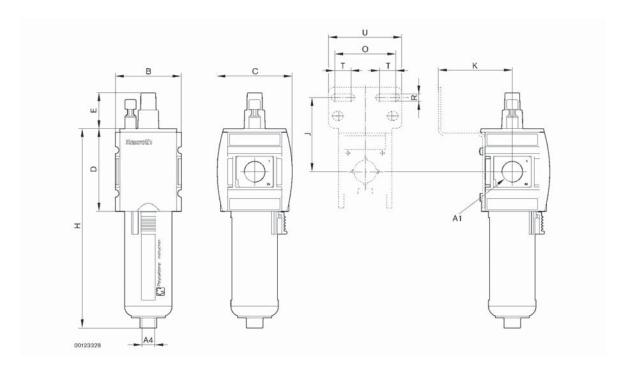
Compressed air maintenance unit, series AS3-Inch Lubricator, oil-drop AS3-LBS, with semi-automatic oil filling, 3/8 NPT - 1/2 NPT, ATEX approved



## Flow rate characteristic



 $p_1$  = Supply pressure;  $p_2$  = Secondary pressure;  $q_n$  = Nominal flow



A1	A4	В	С	D	E	Н	J	K	0	R	Т	U
3/8 NPT	G 1/8	2.480	2.913	3.150	1.024	7.205	2.854	2.795	2.362	0.276	0.630	2.835
1/2 NPT         G 1/8         2.480         2.913         3.150         1.024         7.205         2.854         2.795         2.362         0.276         0.630         2.835           Dimensions in inches												

Pneutrol International Limited UK Office 5 Caulside Drive, Antrim, BT41 2DU United Kingdom TEL: +44 (0) 289448 1808 www.valves-direct.com